## CSA W22 Return to Campus Advocacy for Students Survey Initial Report

- ► University of Guelph Central Student Association (CSA)
- ▶ Compiled and presented by: CSA VP Academic Lisa Kazuhara (she/her)
  - csavpacademic@uoguelph.ca
    - February 7<sup>th</sup>, 2022

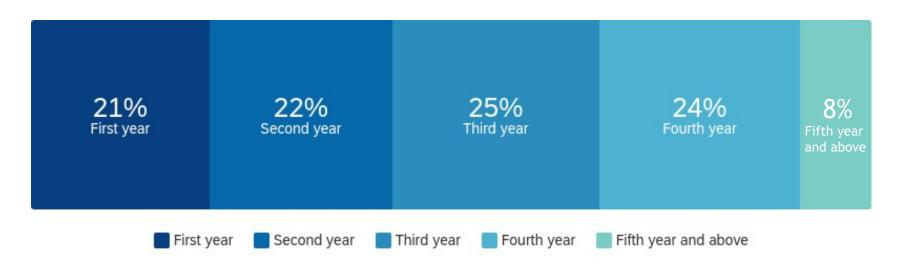


## About the CSA W22 Return to Campus Advocacy for Students Survey

- The Survey was initially shared on the CSA Instagram (@csaguelph)'s story on Monday, January 24<sup>th</sup>, 2022.
- An email was sent to undergraduate students on Friday, January 28<sup>th</sup>, 2022, via the undergraduate listserv.
- ► The Survey closed on Tuesday, February 1<sup>st</sup>, 2022.
- We received over 5524 responses in total. 5472 were valid after excluding empty responses and previews.
- ▶ The following 2 open-ended questions had 2407 and 950 comments respectively.
  - What actions do you want to see from the university 2407 responses
  - What would you like your CSA to focus on advocating to the University on your behalf 950 responses
- Student responses are currently being analyzed and will be presented ASAP.
- The final version of the survey is attached as a PDF to the same email.



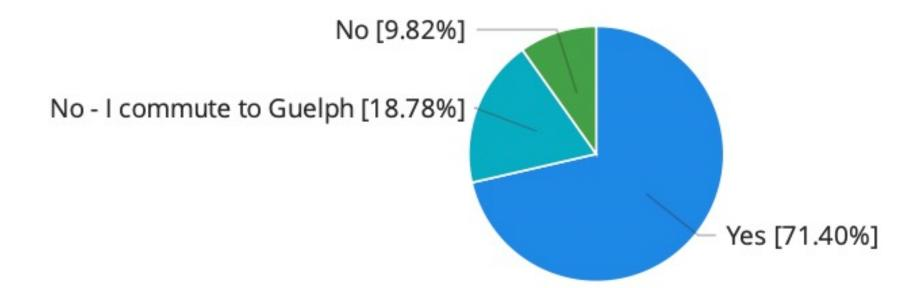
### Q1 - What year are you in?



Answer	%	Total
First year	21.18%	1154
Second year	21.73%	1184
Third year	24.67%	1344
Fourth year	23.88%	1301
Fifth year and above	8.54%	465
Total		5448



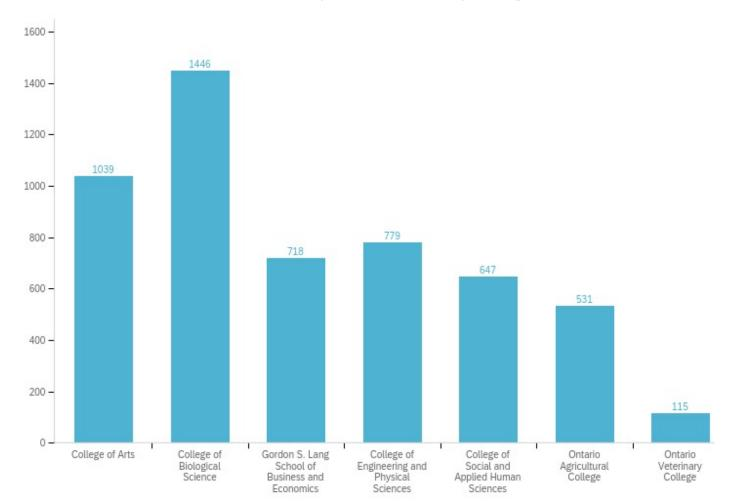
### Q2 - Are you living in Guelph right now?



Answer	%	Total
Yes	71.40%	3890
No - I commute to Guelph	18.78%	1023
No	9.82%	535
Total		5448



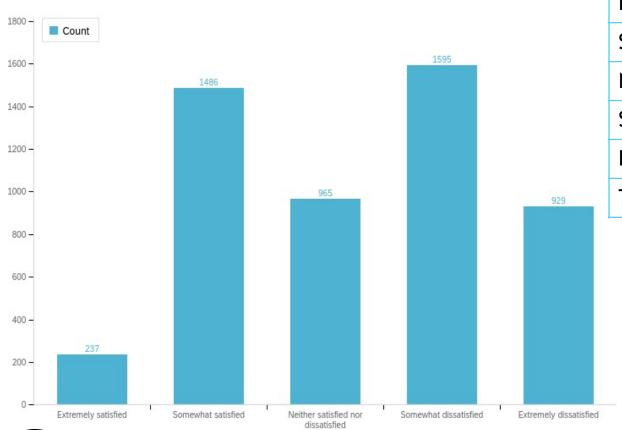
#### Q3 - What are you studying? Which College do you belong to?



College	%	Total
ARTS	19.70%	1039
CBS	27.41%	1446
LANG	13.61%	718
CEPS	14.77%	779
CSAHS	12.27%	647
OAC	10.07%	531
OVC	2.18%	115
Total		5275



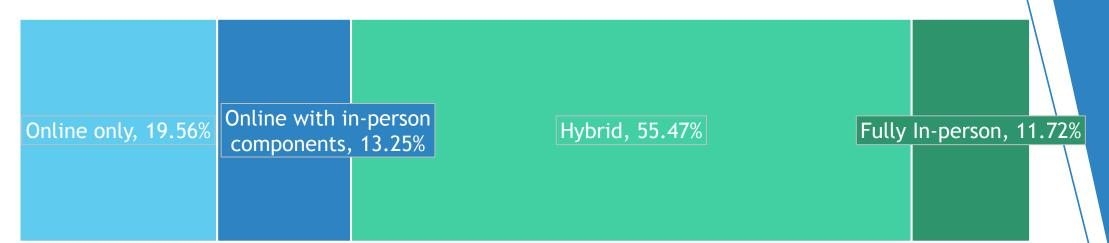
Q4 - How satisfied are you in the university's response to COVID-19?



Answer	%	Total
Extremely satisfied	4.55%	237
Somewhat satisfied	28.51%	1486
Neither satisfied nor dissatisfied	18.51%	965
Somewhat dissatisfied	30.60%	1595
Extremely dissatisfied	17.82%	929
Total		5212



## Q5 - What mode of learning are you most comfortable with for winter 2022?



Answer	%	Total
Online only	19.56%	1021
Online with in-person components (e.g., some labs or seminars in person)	13.25%	692
Hybrid (In-person class with the option to choose in-person or online)	55.47%	2896
Fully In-person	11.72%	612
Total		5221



## Preferred mode of learning by year of study

Year of Study	Onlii	ne only	semi	person	Hybrid (In-person class with the option to choose in-person or online)		Fully In-person		Total
First year	18.23%	202	12.55%	139	54.60%	605	14.62%	162	1108
Second year	16.61%	189	13.09%	149	56.85%	647	13.44%	153	1138
Third year	18.19%	233	13.19%	169	57.14%	732	11.48%	147	1281
Fourth year	22.69%	283	12.19%	152	55.65%	694	9.46%	118	1247
Fifth year and above	25.51%	113	18.74%	83	48.76%	216	7.00%	31	443

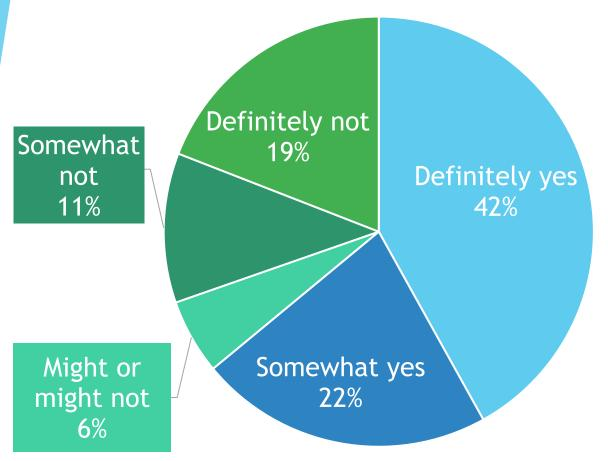


## Preferred mode of learning by college

College	Onli	ne only	Online person com (e.g. some seminars in	labs or	Hybrid (In class v option to che person or	vith the cose in-	Fully In	-person	Total
ARTS	23.55%	236	8.48%	85	59.98%	601	7.98%	80	1002
CBS	15.88%	221	16.24%	226	59.05%	822	8.84%	123	1392
LANG	28.36%	194	9.80%	67	46.78%	320	15.06%	103	684
CEPS	21.77%	162	18.15%	135	43.41%	323	16.67%	124	744
CSAHS	16.67%	105	7.30%	46	63.65%	401	12.38%	78	630
OAC	10.93%	55	13.72%	69	61.23%	308	14.12%	71	503
OVC	5.66%	6	37.74%	40	40.57%	43	16.04%	17	106



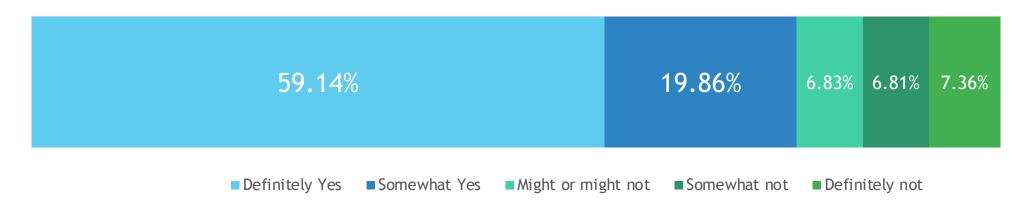
## Q6 - Are you concerned about returning to campus on January 31st?



Answer	%	Total
Definitely yes	41.92%	2187
Somewhat yes	22.08%	1152
Might or might not	5.65%	295
Somewhat not	11.25%	587
Definitely not	19.09%	996
Total		5217



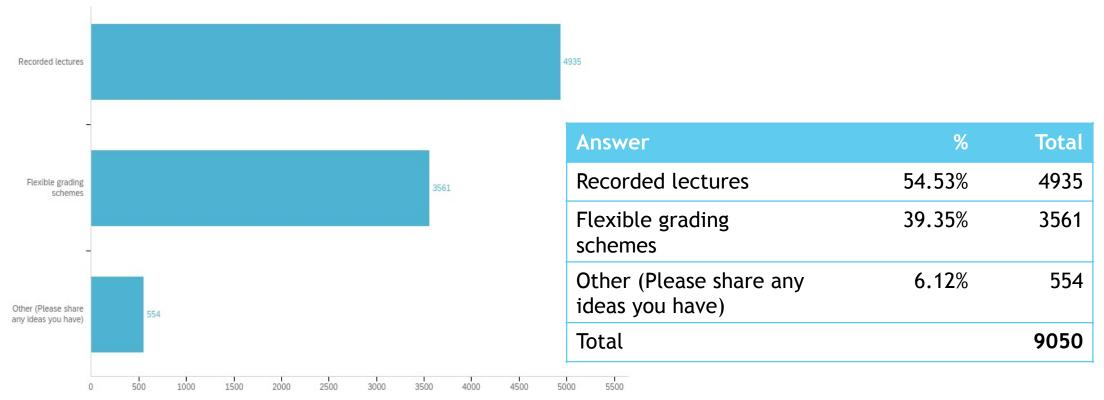
## Q7 - Are you concerned about missing class or falling behind in courses due to getting sick or having to isolate?



	%	Total
Definitely yes	59.14%	3085
Somewhat yes	19.86%	1036
Neutral	6.83%	356
Somewhat not	6.81%	355
Definitely not	7.36%	384
Total		5216



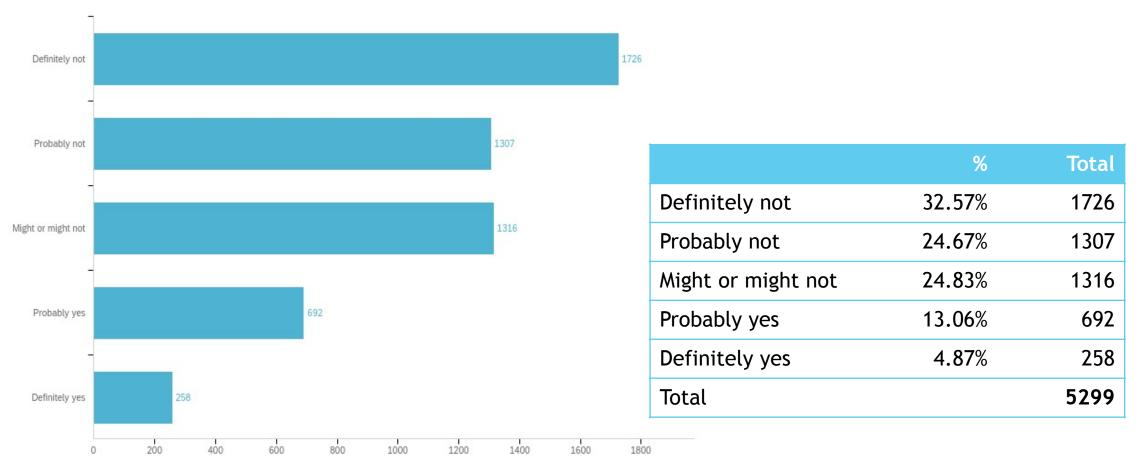
# Q8 - In the event you test positive for COVID-19, what accommodations would help you feel supported? (Participants were able to multi-select)





Survey participant suggestions for 'other' are currently being analyzed and will be shared ASAP

# Q9 - Do you think the university's approach to returning to campus reflects the needs of the vulnerable population?





# Main actions students want to see from the university (More details to be shared once the comments are analyzed)

- Course delivery formats: Hybrid courses, allowing to stay online, recorded lectures, live stream lectures, more in-person options
- ▶ Plans for what students should do when they test positive or have to isolate
- Free masks and other PPE
- Enforce wearing masks, keeping social distance, etc.
- Clear communication of plans from the university
- Flexible due dates for assignments and tests, remove participation marks
- Reduced/refund tuition, compulsory fees, parking, meal plan
- Vaccine Mandate: more flexibility with exemption, remove the vaccine mandate, require proof of vaccine to enter buildings
- Open-up event restrictions more in-person events
- More student space, study spaces, dining areas (and hours)
- Housing shortage (affordable housing)
- Listen to students' voices

